Universal series RF & WiFi Receiver

09.009WI.04017



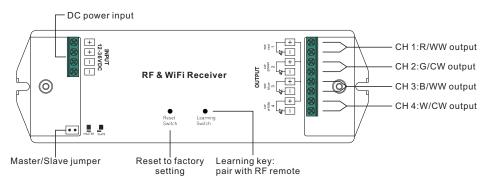






Important: Read All Instructions Prior to Installation

Function introduction



Product Data

No.	Input Voltage	Output Current	Output Power	Remarks	Size(LxWxH)
1	12-36VDC	4x5A	4x(60-180)W	Constant voltage	178x57x21mm
2	12-36VDC	4x350mA	4x(4.2-12.6)W	Constant current	178x57x21mm
3	12-36VDC	4x700mA	4x(8.4-25.2)W	Constant current	178x57x21mm

- Radio Frequency: 868/915/434mhz
- Waterproof grade: IP20

Safety & Warnings

- DO NOT install with power applied to device.
- DO NOT expose the device to moisture.

Operation

Do wiring according to connection diagram.

Pair RF Receiver with RF remote:

- 1. Connect and wire up the RF receiver correctly, power on.
- 2. Turn on the remote, click the "Learning Key" button on receiver, immediately click a zone number to pair the receiver to the specified zone if the remote is a multi-zone controller (if it is a single zone remote, this step is unnecessary), then touch the color wheel or slider bar on the remote (if the remote does not have color wheel or slider bar, click or touch any keys), the connected led light on receiver flickers twice, which means well paired. Note: one receiver can be paired with max 8 remote controls.

Delete the pairing:

- 1. Wire up the RF receiver correctly, power on.
- 2. Hold down the "Learning Key" button on receiver for over 3 seconds until the connected led light on receiver flickers twice, which means well deleted

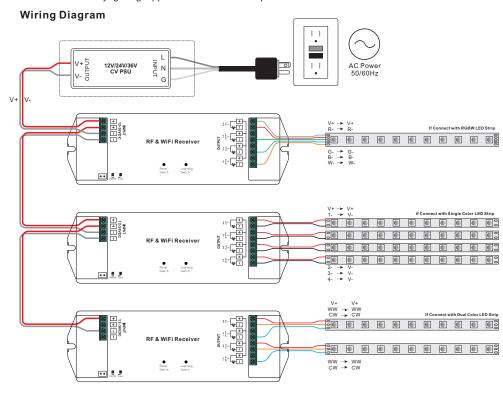
MASTER/SLAVE jumper:

In a group of multiple receivers, in order to get a good sync of RGB running effect, please set only 1 receiver as MASTER, the other receivers as SLAVE.

After setting the Master, the Master receiver need to power off and on once to make the Master function take effect.

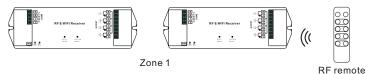
IOS or android system connection to the receiver

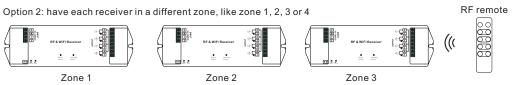
Please check 'Easylighting' application manual. WiFi password:0123456789



If you use multiple receivers, you have two choices:

Option 1: have all the receivers in the same zone, like zone 1





The receiver has memory function. Be paried wifi receiver and rf remote. and then paried wifi receiver and Android/IOS phone. It can work with RF remote and WIFI.